


# **BUY: DANAOS CORPORATION (NYSE: DAC)**

Binghamton Investment Fund Industrials Sector





# Company Overview

#### Investment Overview

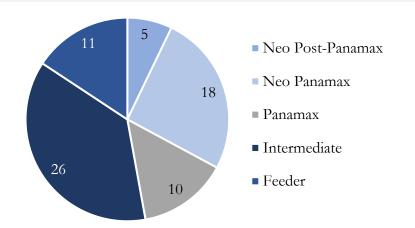
Current Price: \$68.59

Rating: BUY | Price Target: \$95

Upside: 39%

#### Fleet Breakdown

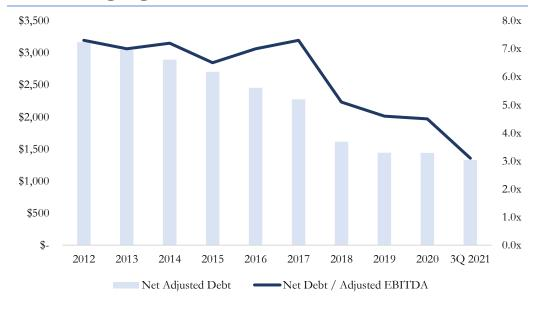
DAC owns containerships and leases ships out to ship operators, minimizing spot exposure



#### Historical Stock Performance

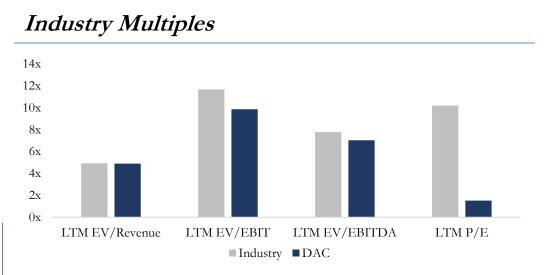


## Deleveraging

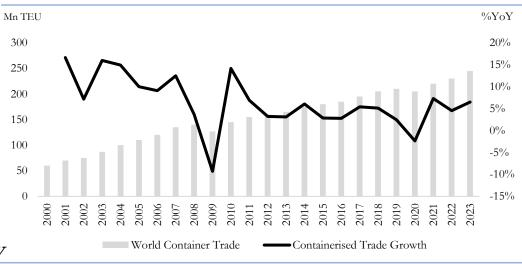




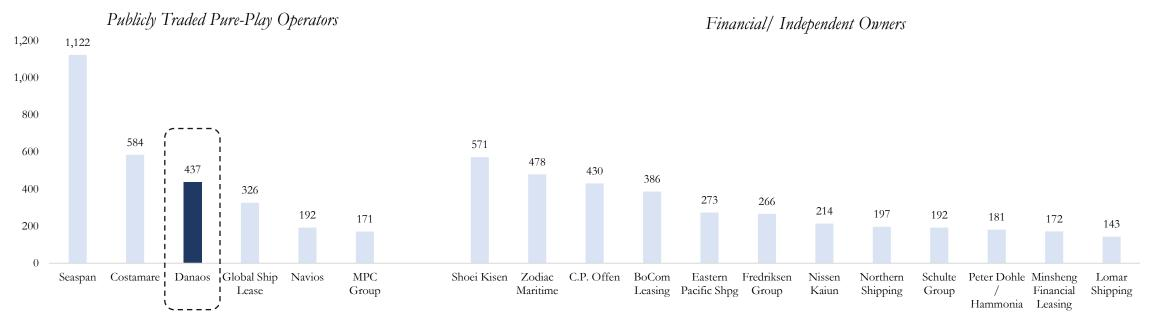
# Industry Overview



## World Container Trade and GDP



# Market Share Among Top Public Containership Owners Globally







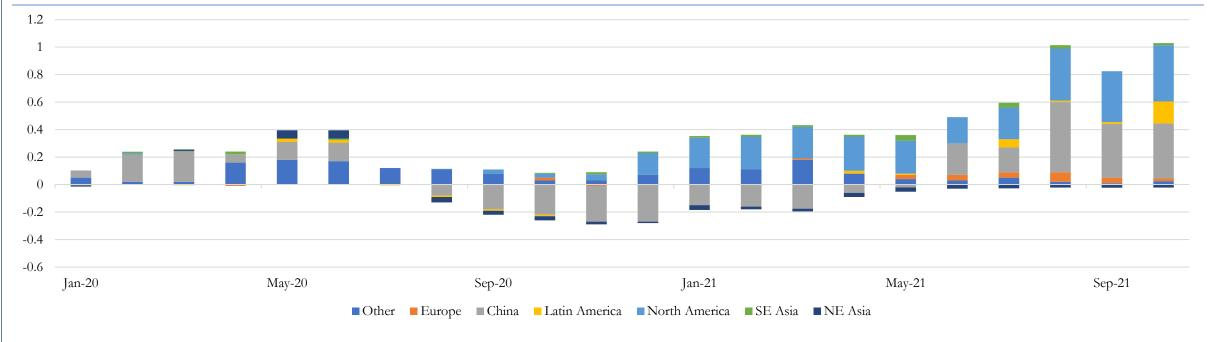
# Catalyst #1: Supply and Demand Imbalance

#### Pressure From Retail

- Amazon experienced 14% increase in out-of-stock items
- Retail scrambling to bring products back to shelves
- Opting for small-medium ships to reroute
- Largest ship to pass Panama Canal: 15,313 TEU

# 9% of Will likely 96 ships fleet idle persist for waiting to outside upcoming dock in ports months LA port

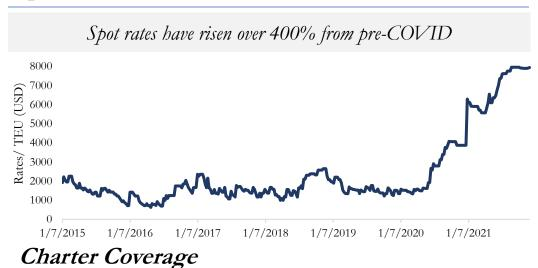
## Containership Idle at Port Anchorages, Relative to 2016-2019 Average (Million TEU)

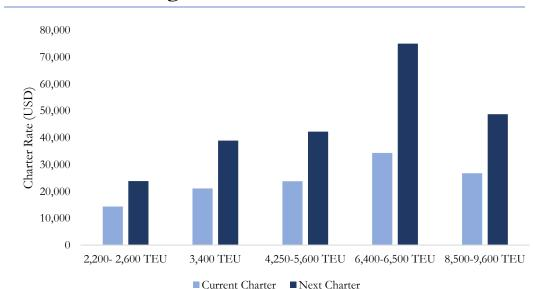


# danans

# Catalyst #2: High Shipping Rates

## Spot Rates





## Zim Integrated Shipping Services



## New Charter Agreements

In August DAC entered ten new charter agreements

Achieved charter coverage for 100% of operating days in 2021, 89% in 2022, and 60% for 2023 Charter periods
will last 3-4
years and
commence
between
January and
August of 2022

Increases the company's revenue backlog by approx. \$378 million and EBITDA by \$280 million



# Catalyst #3: Technological Innovation

## Technological Innovations

- Online Data Acquisition Systems
- Business Intelligence & Analytics Systems
- Appendages (Fins, Rudder Bulb, PBCF)
- Engine Performance Improvement Systems
- Thermodynamics Engine's Modeling
- Integrated Ship Management Software

## Propeller Optimization Technology

Increase efficiency of old ship propellers

Reduce Costs by 5 to 7% Decrease the amount of emissions released

#### WAVES Fleet Performance Software

## Data Access Layer

Collect Ship Sensory Data Into MS, PDF, and Cloud Formats



#### Conceptualization Layer

Ensures Data Uniformity
Among Units



#### **Data Visualization Layer**

Creation of Dashboards, Wizards, Maps, and Plots



#### Workflow Management

Operator Defined Workflows Created to Improve Efficiency





## Data Quality Layer

Filters Incorrect Data to Avoid Misleading Conclusions



### **Data Integration Layer**

From Abstract Data to Meaningful Information



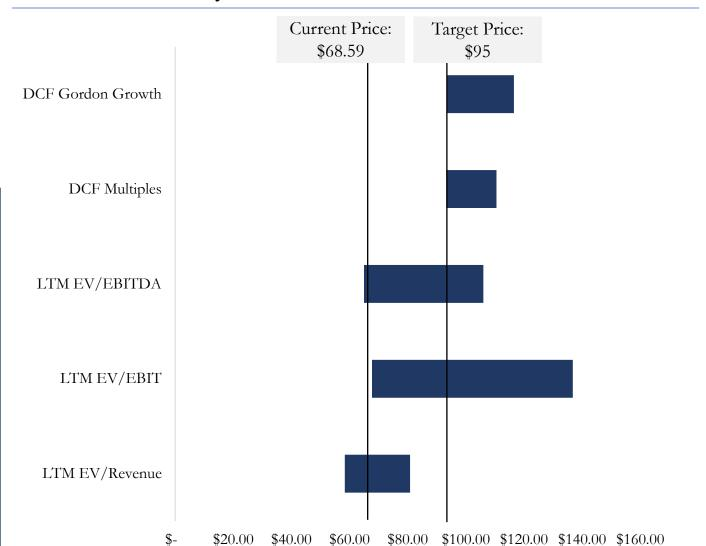
#### **Routines**

Use Hindsight Data as Insight for the Future



# Football Field Analysis

Valuation



## Analyst Ratings

Jefferies	BUY	\$95 PT
Clarkson's	BUY	\$100 PT
Fearnley	BUY	\$90 PT
Consensus	BUY	\$95 PT

# Sensitivity Tables

Gordon Growth Method Sensitivity						
				WACC		
	_	10.64%	11.14%	11.64%	12.14%	12.64%
Φ	1.00%	\$ 108.07	\$ 100.01	\$ 92.76	\$ 86.23	\$ 80.31
Rate	1.50%	\$ 114.92	\$ 106.07	\$ 98.16	\$ 91.05	\$ 84.64
<del>-</del>	2.00%	\$ 122.57	\$ 112.80	\$ 104.12	\$ 96.36	\$ 89.38
Growth	2.50%	\$ 131.15	\$ 120.31	\$ 110.73	\$ 102.21	\$ 94.59
ō	3.00%	\$ 140.86	\$ 128.74	\$ 118.11	\$ 108.70	\$ 100.34

Multiple Method Sensitivity						
				WACC		
	_	10.64%	11.14%	11.64%	12.14%	12.64%
-	7.00	\$ 94.02	\$ 91.21	\$ 88.47	\$ 85.80	\$ 83.19
é	7.50	\$ 101.10	\$ 98.13	\$ 95.24	\$ 92.41	\$ 89.66
BITDA	8.00	\$ 108.18	\$ 105.05	\$ 102.00	\$ 99.03	\$ 96.13
EV/EI	8.50	\$ 115.26	\$ 111.98	\$ 108.77	\$ 105.65	\$ 102.61
ш	9.00	\$ 122.34	\$ 118.90	\$ 115.54	\$ 112.27	\$ 109.08

# 420202

# Investment Risks

Ports may clear much faster than expected

Environmental regulations put in place lead to an anticipation of speed reduction

Retail may demand larger container ships instead of medium ships Track record of strong charter rates despite market conditions

Any machine or engine failure on a container may halt operations

DAC has a strong operational management system in place to promote highly reliable services

